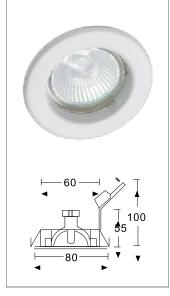
STEEL DOWNLIGHTS





STRAIGHT S62

- Transformer required
- Lamp excluded

| | | I | I | | |
|------------------------|--|-------------------|----------|--------------|--|
| Product Code | J0015470 | J0015460 | J0015459 | J0015465 | |
| Colour | White | Chrome | Brass | Satin chrome | |
| Application/Ideal Use | Indoor | | | | |
| | | Features/Benefits | | | |
| Watts (W) | 1 x 50 | | | | |
| Voltage (V) | 12 | | | | |
| Protection Rating (IP) | 20 | | | | |
| Cut Out (mm) | 60 | | | | |
| Clearance Height (mm) | 68 | | | | |
| Dimmable | No | | | | |
| Lamp | 1 x MR16, Conversion to GU10 available, MR16 LED | | | | |
| Class | III | | | | |



194

TILT S62/T


- Transformer required
- Lamp excluded

| Product Code | J0015469 | J0015467 | J0015466 | J0015468 | | |
|------------------------|--|-------------------|----------|--------------|--|--|
| Colour | White | Chrome | Brass | Satin Chrome | | |
| Application/Ideal Use | Indoor | | | | | |
| | | Features/Benefits | | | | |
| Watts (W) | 1 x 50 | | | | | |
| Voltage (V) | 12 | 12 | | | | |
| Protection Rating (IP) | 20 | 20 | | | | |
| Cut Out (mm) | 80 | | | | | |
| Clearance Height (mm) | 65 | | | | | |
| Dimmable | No | | | | | |
| Tilt | 30° | | | | | |
| Lamp | 1 x MR16, Conversion to GU10 available, MR16 LED | | | | | |
| Class | 111 | | | | | |



STEEL DOWNLIGHTS





| Lamp excluded | | | | | |
|-----------------------------------|--|-------------------|----------|--------------|--|
| Product Code | J0015431 | J0015462 | J0015461 | J0015463 | |
| Colour | White | Chrome | Brass | Satin Chrome | |
| Application/Ideal Use | Indoor | | | | |
| | | Features/Benefits | | | |
| Watts (W) | 1 x 50 | | | | |
| Voltage (V) | 12 | | | | |
| Protection Rating (IP) | 20 | | | | |
| Cut Out (mm) | 100 | | | | |
| Clearance Height (mm) | 65 | | | | |
| Dimmable | No | | | | |
| Tilt | 30° | | | | |
| Rotate | 355° | | | | |
| Lamp | 1 x MR16, Conversion to GU10 available, MR16 LED | | | | |
| Class | Ш | | | | |

ALUMINIUM DOWNLIGHTS



BEVELLED RIM S63/BV

Transformer required

• Transformer required • I amp aveluded

| Lamp excluded | | | | | |
|------------------------|--|-------------------|----------|--------------|--|
| Product Code | J0000089 | J0015476 | J0015475 | 8800000L | |
| Colour | White | Chrome | Brass | Satin chrome | |
| Application/Ideal Use | Indoor | | | | |
| | | Features/Benefits | | | |
| Watts (W) | 1 x 50 | | | | |
| Voltage (V) | 12 | | | | |
| Protection Rating (IP) | 20 | | | | |
| Cut Out (mm) | 62 | | | | |
| Clearance Height (mm) | 65 | | | | |
| Dimmable | No | | | | |
| Lamp | 1 x MR16, Conversion to GU10 available, MR16 LED | | | | |
| Class | III | | | | |



ALUMINIUM DOWNLIGHTS





BEVELLED RIM TILT S63/BVT

Transformer requiredLamp excluded

| Product Code | J0000093 | J0015477 | 060000f | J0000092 | |
|------------------------|--|-------------------|---------|--------------|--|
| Colour | White | Chrome | Brass | Satin Chrome | |
| Application/Ideal Use | Indoor | | | | |
| | | Features/Benefits | | | |
| Watts (W) | 1 x 50 | | | | |
| Voltage (V) | 12 | | | | |
| Protection Rating (IP) | 20 | | | | |
| Cut Out (mm) | 75 | | | | |
| Clearance Height (mm) | 62 | | | | |
| Dimmable | No | | | | |
| Tilt | 30° | | | | |
| Lamp | 1 x MR16, Conversion to GU10 available, MR16 LED | | | | |
| Class | Ш | | | | |



196

TWISTLOCK STRAIGHT S63

Transformer requiredLamp excluded

| Lump excluded | | | | | |
|------------------------|--|-------------------|----------|--------------|--|
| Product Code | J0000099 | J0015524 | J0015474 | J0000095 | |
| Colour | White | Chrome | Brass | Satin Chrome | |
| Application/Ideal Use | Indoor | | | | |
| | | Features/Benefits | | | |
| Watts (W) | 1 x 50 | | | | |
| Voltage (V) | 12 | | | | |
| Protection Rating (IP) | 20 | | | | |
| Cut Out (mm) | 70 | | | | |
| Clearance Height (mm) | 63 | | | | |
| Dimmable | No | | | | |
| Tilt | 30° | | | | |
| Lamp | 1 x MR16, Conversion to GU10 available, MR16 LED | | | | |
| Class | Ш | | | | |



ALUMINIUM DOWNLIGHTS





TWISTLOCK TILT S63/T

• Transformer required

| Product Code | J0000098 | J0015478 | J0000096 | J0000097 | |
|------------------------|--|-------------------|----------|--------------|--|
| Colour | White | Chrome | Brass | Satin Chrome | |
| Application/Ideal Use | Indoor | | | | |
| | | Features/Benefits | | | |
| Watts (W) | 1 x 50 | | | | |
| Voltage (V) | 12 | | | | |
| Protection Rating (IP) | 20 | | | | |
| Cut Out (mm) | 85 | | | | |
| Clearance Height (mm) | 60 | | | | |
| Dimmable | No | | | | |
| Lamp | 1 x MR16, Conversion to GU10 available, MR16 LED | | | | |
| Class | Ш | | | | |

STEEL DOWNLIGHTS



STRAIGHT S65

| • Lamp excluded | | | | | |
|------------------------|--------------------|-------------------|----------|--------------|--|
| Product Code | J0000104 | J0015482 | J0015481 | J0000103 | |
| Colour | White | Chrome | Brass | Satin chrome | |
| Application/Ideal Use | Indoor | | | | |
| | | Features/Benefits | | | |
| Watts (W) | 1 x 50 | | | | |
| Voltage (V) | 230 | | | | |
| Protection Rating (IP) | 20 | | | | |
| Cut Out (mm) | 60 | | | | |
| Clearance Height (mm) | 74 | | | | |
| Dimmable | No | | | | |
| Lamp | 1 x Par 16 halogen | | | | |
| Class | 1 | | | | |



STEEL DOWNLIGHTS





TILT STEEL S65T

| Lamp excluded | | | | | |
|------------------------|--------------------|-------------------|----------|--------------|--|
| Product Code | J0015433 | J0015498 | J0015497 | J0015500 | |
| Colour | White | Chrome | Brass | Satin chrome | |
| Application/Ideal Use | Indoor | | | | |
| | | Features/Benefits | | | |
| Watts (W) | 1 x 50 | | | | |
| Voltage (V) | 230 | | | | |
| Protection Rating (IP) | 20 | | | | |
| Cut Out (mm) | 70 | | | | |
| Clearance Height (mm) | 74 | | | | |
| Dimmable | No | | | | |
| Lamp | 1 x Par 16 halogen | | | | |
| Class | 1 | | | | |



198

ELECTRONIC TRANSFORMERS

| Product Code | L0001338 |
|-----------------------------|--|
| Model | ET60 |
| Features, | /Benefits |
| Voltage (V) | 240/50 |
| Secondary Voltage (V) | 11.5V MAX 5.3A AC |
| Rated Current (primary) | 0.26A |
| Rated Load (W) | 20 - 60 |
| Short Circuit Protection | Auto reset on start |
| Thermal Protection | Single short |
| Surge Protection | 1 KVP |
| Input Terminal (mm) | 2.5 |
| Output Terminal (mm) | 2.5 |
| Power Factor (PF) | 0.99 |
| Dimmable | To be used with a trailing edge dimmer |
| Dimensions (L x W x H) (mm) | 91 x 41 x 20 |



GU10 LAMP HOLDERS





GU10 LAMP HOLDERS

| Product Code | J0003564 | J0016972 | | |
|-----------------------|-------------------|----------|--|--|
| Model | LH1 | LH2 | | |
| Application/Ideal Use | Indoor | | | |
| | Features/Benefits | | | |
| Cable Length (cm) | 20 | 12 | | |
| Terminal Box | Yes | Yes | | |
| Bracket | No | Yes | | |
| Earth Wire | Yes | Yes | | |

INDOOR GLASS FITTINGS



ALABASTER CEILING LIGHT AB1

•

•

| Lamp excluded | | | | | |
|-----------------------------------|-----------------|-----------|--------------|--|--|
| Product Code | J0000083 | J0008172 | J0000082 | | |
| Clip Colour | White | Brass | Satin Chrome | | |
| Application/Ideal Use | Indoor | | | | |
| | Features, | /Benefits | | | |
| Watts (W) | 1 x 60 | | | | |
| Voltage (V) | 240 | | | | |
| Protection Rating (IP) | 20 | | | | |
| Diameter (mm) | 300 | | | | |
| Depth (mm) | 80 | | | | |
| Lamp | 1 x E27 CFL/LED | | | | |
| Class | I | | | | |



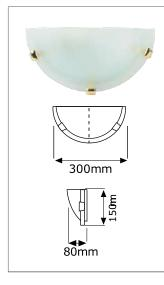
ALABASTER CEILING LIGHT AB2

| Lamp excluded | | | |
|------------------------|-----------------|----------|--------------|
| Product Code | J0015866 | J0015865 | J0000084 |
| Clip Colour | White | Brass | Satin Chrome |
| Application/Ideal Use | Indoor | | |
| Features/Benefits | | | |
| Watts (W) | 2 x 60 | | |
| Voltage (V) | 240 | | |
| Protection Rating (IP) | 20 | | |
| Diameter (mm) | 400 | | |
| Depth (mm) | 100 | | |
| Lamp | 2 x E27 CFL/LED | | |
| Class | 1 | | |



INDOOR GLASS FITTINGS





ALABASTER WALL LIGHT ABW

| Lamp excluded | | | |
|------------------------|-----------------|----------|--------------|
| Product Code | J0015130 | J0015117 | J0003067 |
| Clip Colour | White | Brass | Satin Chrome |
| Application/Ideal Use | Indoor | | |
| Features/Benefits | | | |
| Watts (W) | 1 x 60 | | |
| Voltage (V) | 240 | | |
| Protection Rating (IP) | 20 | | |
| Diameter (mm) | 300 | | |
| Depth (mm) | 80 | | |
| Height (mm) | 150 | | |
| Lamp | 1 x E27 CFL/LED | | |
| Class | 1 | | |



GLASS CEILING LIGHT LS1

| Lamp excluded | | |
|------------------------|-----------------|--|
| Product Code | J0015133 | |
| Border Colour | Satin Chrome | |
| Application/Ideal Use | Indoor | |
| Features/Benefits | | |
| Watts (W) | 1 x 60 | |
| Voltage (V) | 240 | |
| Protection Rating (IP) | 20 | |
| Diameter (mm) | 300 | |
| Depth (mm) | 80 | |
| Height (mm) | 150 | |
| Lamp | 1 x E27 CFL/LED | |
| Class | 1 | |



200

GLASS CEILING LIGHT LS2

| Lamp excluded | | |
|------------------------|-----------------|--|
| Product Code | J0016951 | |
| Border Colour | Satin Chrome | |
| Application/Ideal Use | Indoor | |
| Features/Benefits | | |
| Watts (W) | 2 x 60 | |
| Voltage (V) | 240 | |
| Protection Rating (IP) | 20 | |
| Diameter (mm) | 400 | |
| Depth (mm) | 100 | |
| Lamp | 2 x E27 CFL/LED | |
| Class | 1 | |

Please note: Subject to any applicable laws from time to time: (1) All the product images shown in this catalogue are for marketing purposes and may differ from the actual product. (2) All factual information in this catalogue was correct at the time of going to print and is subject to change without prior notice. Errors and Omissions Excepted. Voltex (Pty) Ltd and its Marketing Agency do not accept responsibility or liability for any incorrect listing of any merchandise or information. Voltex Terms & Conditions of Sale which can be found at www.voltex.co.za and the Disclaimer which is set out at the end of this catalogue apply



INDOOR GLASS FITTINGS





WALL LIGHT LS1

| Lamp excluded | | |
|------------------------|-----------------|--|
| Product Code | J0015148 | |
| Border Colour | Satin Chrome | |
| Application/Ideal Use | Indoor | |
| Features/Benefits | | |
| Watts (W) | 1 x 60 | |
| Voltage (V) | 240 | |
| Protection Rating (IP) | 20 | |
| Diameter (mm) | 300 | |
| Depth (mm) | 80 | |
| Height (mm) | 150 | |
| Lamp | 1 x E27 CFL/LED | |
| Class | | |



GLASS CEILING LIGHT JD1

Lamp excluded

| Product Code | J0016030 | |
|------------------------|-----------------|--|
| Border Colour | Satin Chrome | |
| Application/Ideal Use | Indoor | |
| Features/Benefits | | |
| Watts (W) | 1 x 60 | |
| Voltage (V) | 240 | |
| Protection Rating (IP) | 44 | |
| Diameter (mm) | 300 | |
| Depth (mm) | 100 | |
| Lamp | 1 x E27 CFL/LED | |
| Class | 1 | |




GLASS CEILING LIGHT JD2

| Lamp excluded | | |
|------------------------|-----------------|--|
| Product Code | J0016027 | |
| Border Colour | Satin Chrome | |
| Application/Ideal Use | Indoor | |
| Features/Benefits | | |
| Watts (W) | 2 x 60 | |
| Voltage (V) | 240 | |
| Protection Rating (IP) | 44 | |
| Diameter (mm) | 400 | |
| Depth (mm) | 140 | |
| Lamp | 2 x E27 CFL/LED | |
| Class | 1 | |



INDOOR GLASS FITTINGS






CHEESE 200mm ROUND CHS200


• Lamp excluded

| Product Code | 8016100L | |
|------------------------|-----------------|--|
| Colour | White | |
| Application/Ideal Use | Indoor | |
| Features/Benefits | | |
| Watts (W) | 1 x 60 | |
| Voltage (V) | 240 | |
| Protection Rating (IP) | 20 | |
| Diameter (mm) | 200 | |
| Depth (mm) | 70 | |
| Lamp | 1 x E27 CFL/LED | |
| Class | 1 | |



CHEESE 250mm ROUND CHS250

| Lamp excluded | | |
|------------------------|-----------------|--|
| Product Code | J0016109 | |
| Colour | White | |
| Application/Ideal Use | Indoor | |
| Features/Benefits | | |
| Watts (W) | 1 x 60 | |
| Voltage (V) | 240 | |
| Protection Rating (IP) | 20 | |
| Diameter (mm) | 250 | |
| Depth (mm) | 80 | |
| Lamp | 1 x E27 CFL/LED | |
| Class | 1 | |



CHEESE 200mm SQUARE CHS200


| • Lamp excluded | | |
|------------------------|-----------------|--|
| Product Code | J0016107 | |
| Colour | White | |
| Application/Ideal Use | Indoor | |
| Features/Benefits | | |
| Watts (W) | 1 x 60 | |
| Voltage (V) | 240 | |
| Protection Rating (IP) | 20 | |
| Diameter (mm) | 200 | |
| Depth (mm) | 100 | |
| Lamp | 1 x E27 CFL/LED | |
| Class | 1 | |

Please note: Subject to any applicable laws from time to time: (1) All the product images shown in this catalogue are for marketing purposes and may differ from the actual product. (2) All factual information in this catalogue was correct at the time of going to print and is subject to change without prior notice. Errors and Omissions Excepted. Voltex (Pty) Ltd and its Marketing Agency do not accept responsibility or liability for any incorrect listing of any merchandise or information. Voltex Terms & Conditions of Sale which can be found at www.voltex.co.za and the Disclaimer which is set out at the end of this catalogue apply



INDOOR GLASS FITTINGS





CHEESE 250mm SQUARE CHS250

| Lamp excluded | | |
|------------------------|-----------------|--|
| Product Code | J0016066 | |
| Colour | White | |
| Application/Ideal Use | Indoor | |
| Features/Benefits | | |
| Watts (W) | 1 x 60 | |
| Voltage (V) | 240 | |
| Protection Rating (IP) | 20 | |
| Diameter (mm) | 250 | |
| Depth (mm) | 100 | |
| Lamp | 1 x E27 CFL/LED | |
| Class | 1 | |

290mm 110mm

SATURN 290mm CURVED YH0809

| Lamp excluded | | |
|------------------------|-----------------|--|
| Product Code | J0003739 | |
| Colour | White | |
| Application/Ideal Use | Indoor | |
| Features/Benefits | | |
| Watts (W) | 1 x 60 | |
| Voltage (V) | 240 | |
| Protection Rating (IP) | 20 | |
| Diameter (mm) | 290 | |
| Depth (mm) | 110 | |
| Lamp | 1 x E27 CFL/LED | |
| Class | 1 | |



SATURN 350mm CURVED YH0811

| Lamp excluded | | |
|------------------------|-----------------|--|
| Product Code | J0003738 | |
| Colour | White | |
| Application/Ideal Use | Indoor | |
| Features/Benefits | | |
| Watts (W) | 2 x 60 | |
| Voltage (V) | 240 | |
| Protection Rating (IP) | 20 | |
| Diameter (mm) | 350 | |
| Depth (mm) | 110 | |
| Lamp | 2 x E27 CFL/LED | |
| Class | 1 | |



INDOOR GLASS FITTINGS





180mm ROUND YH2107

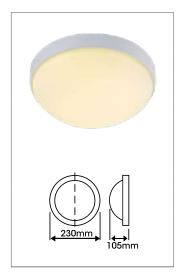
| • | Lamp | exc | lud | ed |
|---|------|-----|-----|----|
| | Lamp | CAC | iuu | uu |

| Product Code | J0003740 | |
|------------------------|-----------------|--|
| Colour | White | |
| Application/Ideal Use | Indoor | |
| Features/Benefits | | |
| Watts (W) | 1 x 60 | |
| Voltage (V) | 240 | |
| Protection Rating (IP) | 20 | |
| Diameter (mm) | 180 | |
| Depth (mm) | 68 | |
| Lamp | 1 x E27 CFL/LED | |
| Class | 1 | |



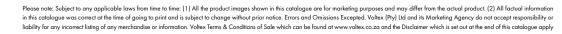
260mm ROUND YH2109

| Lamp excluded | | |
|------------------------|-----------------|--|
| Product Code | J0003741 | |
| Colour | White | |
| Application/Ideal Use | Indoor | |
| Features/Benefits | | |
| Watts (W) | 2 x 60 | |
| Voltage (V) | 240 | |
| Protection Rating (IP) | 20 | |
| Diameter (mm) | 260 | |
| Depth (mm) | 75 | |
| Lamp | 2 x E27 CFL/LED | |
| Class | 1 | |



230mm ROUND YH0909

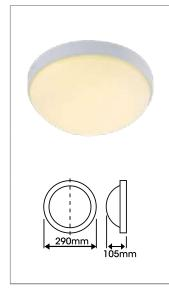
| Lamp excluded | | |
|------------------------|-----------------|--|
| Product Code | J0003745 | |
| Colour | White | |
| Application/Ideal Use | Indoor | |
| Features/Benefits | | |
| Watts (W) | 1 x 60 | |
| Voltage (V) | 240 | |
| Protection Rating (IP) | 20 | |
| Diameter (mm) | 230 | |
| Depth (mm) | 105 | |
| Lamp | 1 x E27 CFL/LED | |
| Class | 1 | |





INDOOR GLASS FITTINGS





290mm ROUND YH0911

| Lamp excluded | | |
|------------------------|-----------------|--|
| Product Code | J0003744 | |
| Colour | White | |
| Application/Ideal Use | Indoor | |
| Features/Benefits | | |
| Watts (W) | 2 x 60 | |
| Voltage (V) | 240 | |
| Protection Rating (IP) | 20 | |
| Diameter (mm) | 290 | |
| Depth (mm) | 105 | |
| Lamp | 2 x E27 CFL/LED | |
| Class | 1 | |

SATURN SPOTLIGHTS



SATURN SPOT SSR1

| Lamp excluded | | |
|------------------------|---------------------|--|
| Product Code | J0015705 | |
| Colour | White | |
| Application/Ideal Use | Indoor | |
| Features/Benefits | | |
| Watts (W) | 1 x 40 | |
| Voltage (V) | 240 | |
| Protection Rating (IP) | 20 | |
| Dimensions (mm) | 130 x 85 | |
| Base (mm) | 84 | |
| Lamp | 1 x R50 E14 CFL/LED | |
| Class | 1 | |



SATURN SPOTLIGHTS





SATURN SPOT SSR2

| Lamp excluded | | |
|------------------------|---------------------|--|
| Product Code | J0015706 | |
| Colour | White | |
| Application/Ideal Use | Indoor | |
| Features/Benefits | | |
| Watts (W) | 2 x 40 | |
| Voltage (V) | 240 | |
| Protection Rating (IP) | 20 | |
| Dimensions (mm) | 130 x 85 | |
| Base (mm) | 192 | |
| Lamp | 2 x R50 E14 CFL/LED | |
| Class | 1 | |

SATURN SPOT SSR3

| Lamp excluded | | |
|------------------------|---------------------|--|
| Product Code | J0015707 | |
| Colour | White | |
| Application/Ideal Use | Indoor | |
| Features/Benefits | | |
| Watts (W) | 3 x 40 | |
| Voltage (V) | 240 | |
| Protection Rating (IP) | 20 | |
| Dimensions (mm) | 130 x 85 | |
| Base (mm) | 235 | |
| Lamp | 3 x R50 E14 CFL/LED | |
| Class | 1 | |



206

SATURN SPOT SSBOW2

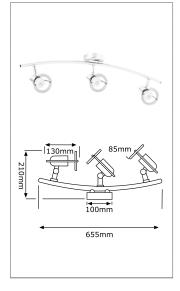
| Lamp excluded | | |
|------------------------|---------------------|--|
| Product Code | J0015700 | |
| Colour | White | |
| Application/Ideal Use | Indoor | |
| Features/Benefits | | |
| Watts (W) | 2 x 40 | |
| Voltage (V) | 240 | |
| Protection Rating (IP) | 20 | |
| Dimensions (mm) | 130 x 85 | |
| Base (mm) | 100 | |
| Lamp | 2 x R50 E14 CFL/LED | |
| Class | 1 | |

Please note: Subject to any applicable laws from time to time: [1] All the product images shown in this catalogue are for marketing purposes and may differ from the actual product. (2) All factual information in this catalogue was correct at the time of going to print and is subject to change without prior notice. Errors and Omissions Excepted. Voltex (Pty) Ltd and its Marketing Agency do not accept responsibility or liability for any incorrect listing of any merchandise or information. Voltex Terms & Conditions of Sale which can be found at www.voltex.co.za and the Disclaimer which is set out at the end of this catalogue apply



SATURN SPOTLIGHTS






SATURN SPOT SSBOW3

| Lamp excluded | | |
|------------------------|---------------------|--|
| Product Code | J0015701 | |
| Colour | White | |
| Application/Ideal Use | Indoor | |
| Features/Benefits | | |
| Watts (W) | 3 x 40 | |
| Voltage (V) | 240 | |
| Protection Rating (IP) | 20 | |
| Dimensions (mm) | 130 × 85 | |
| Base (mm) | 100 | |
| Lamp | 3 x R50 E14 CFL/LED | |
| Class | 1 | |

INDOOR FLUORESCENTS



DECORATIVE FLUORESCENTS

| Tube excluded | | | |
|------------------------|------------------|------------------|--|
| Product Code | J0015806 (KL218) | J0000087 (KL236) | |
| Colour | Satin Chrome | | |
| Application/Ideal Use | Indoor | | |
| Features/Benefits | | | |
| Watts (W) | 2 x 18 | 2 x 36 | |
| Voltage (V) | 240 | | |
| Protection Rating (IP) | 20 | | |
| Length (mm) | 760 | 1340 | |
| Height (mm) | 115 | | |
| Width (mm) | 130 | | |
| Ballast | Switch start | | |
| Lamp | 2 x T8 18W | 2 x T8 36W | |
| Class | 1 | | |




INDOOR FLUORESCENTS





DECORATIVE FLUORESCENTS

| Tube excluded | | | |
|------------------------|-------------------|------------|--|
| Product Code | J0016980 | J0016981 | |
| Colour | White | | |
| Application/Ideal Use | Indoor | | |
| | Features/Benefits | | |
| Watts (W) | 2 × 28 | 2 x 35 | |
| Voltage (V) | 240 | | |
| Protection Rating (IP) | 20 | | |
| Length (mm) | 1190 1490 | | |
| Height (mm) | 60 | | |
| Width (mm) | 165 | | |
| Ballast | Electronic | | |
| Lamp | 2 x T5 28W | 2 x T5 35W | |
| Class | | | |



208

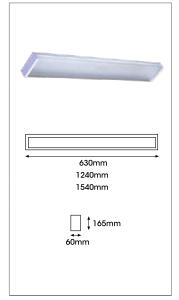
DECORATIVE FLUORESCENTS

| Product Code | J0016988 | J0016989 |
|------------------------|-------------------|------------|
| Colour | White | |
| Application/Ideal Use | Indoor | |
| | Features/Benefits | |
| Watts (W) | 2 x 36 | 2 x 58 |
| Voltage (V) | 240 | |
| Protection Rating (IP) | 20 | |
| Length (mm) | 1240 1540 | |
| Height (mm) | 60 | |
| Width (mm) | 165 | |
| Ballast | Switch start | |
| Lamp | 2 x T8 36W | 2 x T8 58W |
| Class | I | |



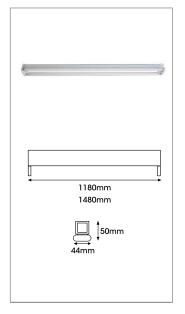
INDOOR FLUORESCENTS





DECORATIVE FLUORESCENTS

| Tube excluded | | | |
|-----------------------------------|------------|---------------|------------|
| Product Code | J0014564 | J0014565 | J0014566 |
| Colour | White | | |
| Application/Ideal Use | Indoor | | |
| | Featu | ures/Benefits | |
| Watts (W) | 2 × 18 | 2 x 36 | 2 × 58 |
| Voltage (V) | 240 | | |
| Protection Rating (IP) | 20 | | |
| Length (mm) | 630 | 1240 | 1540 |
| Height (mm) | 60 | | |
| Width (mm) | 165 | | |
| Ballast | Electronic | | |
| Lamp | 2 x T8 18W | 2 x T8 36W | 2 x T8 58W |
| Class | I | | |



OPEN CHANNEL FLUORESCENTS

| Tube excluded | |
|---------------|--|
|---------------|--|

| J0024160 | J0024165 |
|-------------------|---|
| White | |
| Indoor | |
| Features/Benefits | |
| 2 x 28 | 2 x 35 |
| 240 | |
| 20 | |
| 1180 1480 | |
| 50 | |
| 44 | |
| Electronic | |
| 2 x T5 28W | 2 x T5 35W |
| 1 | |
| | White Indoor Features/Benefits 2 x 28 240 20 1180 50 44 Electronic |



INDOOR FLUORESCENTS



| 620mm |
|---------------|
| 1230mm |
| 1530mm |
| j60mm 50mm |

OPEN CHANNEL FLUORESCENTS

| Tube excluded | |
|------------------------|-------------------|
| Product Code | J0016982 |
| Colour | White |
| Application/Ideal Use | Indoor |
| | Features/Benefits |
| Watts (W) | 1 x 18 |
| Voltage (V) | 240 |
| Protection Rating (IP) | 20 |
| Length (mm) | 620 |
| Height (mm) | 60 |
| Width (mm) | 50 |
| Ballast | Switch start |
| Lamp | 1 x T8 18W |
| Class | 1 |

620mm 1230mm 1530mm 1530mm 50mm

210

OPEN CHANNEL FLUORESCENTS


| Tube excluded | | | |
|------------------------|------------|------------|------------|
| Product Code | J0014211 | J0014206 | J0014209 |
| Colour | White | | |
| Application/Ideal Use | Indoor | | |
| | Features/ | /Benefits | |
| Watts (W) | 1 x 18 | 1 x 36 | 1 x 58 |
| Voltage (V) | 240 | | |
| Protection Rating (IP) | 20 | | |
| Length (mm) | 620 | 1230 | 1530 |
| Height (mm) | 60 | | |
| Width (mm) | 50 | | |
| Ballast | Electronic | | |
| Lamp | 1 x T8 18W | 1 x T8 36W | 1 x T8 58W |
| Class | | | |

60mm Width (mm) Ballast Lamp Class



INDOOR FLUORESCENTS





OPEN CHANNEL FLUORESCENTS

| • Tube excluded | | | |
|------------------------|------------|------------|------------|
| Product Code | J0014210 | J0014208 | J0014207 |
| Colour | White | | |
| | Features, | /Benefits | |
| Watts (W) | 2 x 18 | 2 x 36 | 2 x 58 |
| Voltage (V) | 240 | | |
| Protection Rating (IP) | 20 | | |
| Length (mm) | 620 | 1230 | 1530 |
| Height (mm) | 60 | | |
| Width (mm) | 50 | | |
| Ballast | Electronic | | |
| Lamp | 2 x T8 18W | 2 x T8 36W | 2 x T8 58W |
| Class | 1 | | |



EMPTY WIDE OPEN CHANNEL FLUORESCENTS

Tube excludedWired for LED

| Product Code | J0023426 | J0023427 | |
|------------------------|----------------------|----------------------|--|
| Colour | White | | |
| Application/Ideal Use | Indoor | | |
| Features/Benefits | | | |
| Watts (W) | 2 x LED tubes | | |
| Voltage (V) | 240 | | |
| Protection Rating (IP) | 20 | | |
| Length (mm) | 1230 1530 | | |
| Height (mm) | 60 | | |
| Width (mm) | 85 | | |
| Ballast | None | | |
| Lamp | 2 x 4ft T8 LED tubes | 2 x 5ft T8 LED tubes | |
| Class | 1 | | |

Note Emergency option available on request.



INDOOR FLUORESCENTS




T8 DIFFUSER

- Tube excluded
- ٠ Wired for LED

|--|

| Product Code | J0070867 | J0070868 |
|------------------------|----------------------|----------------------|
| Colour | White | |
| Application/Ideal Use | Indoor | |
| Features/Benefits | | |
| Watts (W) | 2 x LED tubes | |
| Voltage (V) | 220-240 | |
| Protection Rating (IP) | 20 | |
| Length (mm) | 1238 | 1538 |
| Width (mm) | 60 | |
| Height (mm) | 164 | |
| Ballast | None | |
| Lamp | 2 x 4ft T8 LED tubes | 2 x 5ft T8 LED tubes |
| Class | I | |

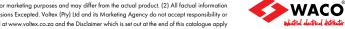
OUTDOOR FLUORESCENTS



212


VAPOUR PROOF FLUORESCENTS

| Tube excluded | | | |
|------------------------|----------------|------------|------------|
| Product Code | J0016347 | J0016343 | J0016345 |
| Colour | Grey/Clear | | |
| Application/Ideal Use | Indoor/Outdoor | | |
| | Features, | /Benefits | |
| Watts (W) | 1 x 18 | 1 x 36 | 1 x 58 |
| Voltage (V) | 240 | | |
| Protection Rating (IP) | 65 | | |
| Length (mm) | 680 | 1280 | 1580 |
| Height (mm) | 112 | | |
| Width (mm) | 100 | | |
| Ballast | Switch start | | |
| Lamp | 1 x T8 18W | 1 x T8 36W | 1 x T8 58W |
| Class | 1 | | |



OUTDOOR FLUORESCENTS





VAPOUR PROOF FLUORESCENTS

| Tube excluded | | | |
|-----------------------------------|----------------|------------|------------|
| Product Code | J0016346 | J0016342 | J0016344 |
| Colour | Grey/Clear | | |
| Application/Ideal Use | Indoor/Outdoor | | |
| | Feature | s/Benefits | |
| Watts (W) | 2 x 18 | 2 x 36 | 2 x 58 |
| Voltage (V) | 240 | | |
| Protection Rating (IP) | 65 | | |
| Length (mm) | 680 | 1280 | 1580 |
| Height (mm) | 166 | | |
| Width (mm) | 100 | | |
| Ballast | Switch start | | |
| Lamp | 2 x T8 18W | 2 x T8 36W | 2 x T8 58W |
| Class | 1 | | |




VAPOUR PROOF FLUORESCENTS

| • Tube excluded | | | |
|------------------------|----------------|-----------------------|------------|
| Product Code | J0016348 | J0017070 | J0000116 |
| Colour | Grey/Clear | | |
| Application/Ideal Use | Indoor/Outdoor | | |
| | Features/ | [/] Benefits | |
| Watts (W) | 2 x 18 | 2 x 36 | 2 x 58 |
| Voltage (V) | 240 | | |
| Protection Rating (IP) | 65 | | |
| Length (mm) | 680 | 1280 | 1580 |
| Height (mm) | 166 | | |
| Width (mm) | 100 | | |
| Ballast | Electronic | | |
| Lamp | 2 x T8 18W | 2 x T8 36W | 2 x T8 58W |
| Class | I | | |




OUTDOOR FLUORESCENTS





PECRON VAPOUR PROOF FLUORESCENTS

| Tube excluded | | | |
|------------------------|----------------|------------|--|
| Product Code | J0023473 | J0023474 | |
| Colour | Grey/Clear | | |
| Application/Ideal Use | Indoor/Outdoor | | |
| Features/Benefits | | | |
| Watts (W) | 2 × 36 | 2 x 58 | |
| Voltage (V) | 240 | | |
| Protection Rating (IP) | 65 | | |
| Length (mm) | 1250 | 1550 | |
| Height (mm) | 80 | | |
| Width (mm) | 100 | | |
| Ballast | Electronic | | |
| Lamp | 2 x T8 36W | 2 x T8 58W | |
| Class | 1 | | |



214

EMPTY VAPOUR PROOF FLUORESCENTS

Tube excludedWired for LED

J0023428 **Product Code** J0024031 Colour Grey/Clear Indoor/Outdoor Application/Ideal Use 2 x LED Tubes Watts (W) 240 Voltage (V) 65 Protection Rating (IP) 1560 1260 Length (mm) 80 Height (mm) Width (mm) 100 Ballast None Lamp 2 x 4ft T8 LED tubes 2 x 5ft T8 LED tubes Class L



DIE-CAST ALUMINIUM BULKHEADS





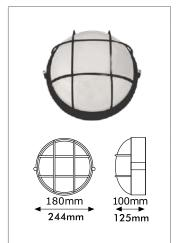


| Lamp excluded | | | |
|------------------------|-----------------|----------------|--|
| Product Code | J0016092 (B49) | J0016086 (B51) | |
| Colour | Black | | |
| Application/Ideal Use | Outdoor | | |
| Features/Benefits | | | |
| Watts (W) | 1 x 60 | 1 x 100 | |
| Voltage (V) | 240 | | |
| Protection Rating (IP) | 54 | | |
| Dimensions (mm) | 180 x 100 | 244 x 125 | |
| Lamp | 1 x E27 CFL/LED | | |
| Class | 1 | | |



ROUND PLAIN BULKHEAD

| Lamp excluded | | | |
|------------------------|-----------------|----------------|--|
| Product Code | J0016056 (B49) | J0016050 (B51) | |
| Colour | White | | |
| Application/Ideal Use | Outdoor | | |
| Features/Benefits | | | |
| Watts (W) | 1 x 60 | 1 x 100 | |
| Voltage (V) | 240 | | |
| Protection Rating (IP) | 54 | | |
| Dimensions (mm) | 180 x 100 | 244 x 125 | |
| Lamp | 1 x E27 CFL/LED | | |
| Class | 1 | | |



ROUND GRID BULKHEAD

| Lamp excluded | | | |
|------------------------|------------------|------------------|--|
| Product Code | J0016091 (B49/G) | J0016048 (B51/G) | |
| Colour | Black | | |
| Application/Ideal Use | Outdoor | | |
| Features/Benefits | | | |
| Watts (W) | 1 x 60 | 1 x 100 | |
| Voltage (V) | 240 | | |
| Protection Rating (IP) | 54 | | |
| Dimensions (mm) | 180 x 100 | 244 x 125 | |
| Lamp | 1 x E27 CFL/LED | | |
| Class | 1 | | |



DIE-CAST ALUMINIUM BULKHEADS





ROUND GRID BULKHEAD

| Lamp excluded | | | |
|------------------------|------------------|------------------|--|
| Product Code | J0016055 (B49/G) | J0016049 (B51/G) | |
| Colour | White | | |
| Application/Ideal Use | Outdoor | | |
| Features/Benefits | | | |
| Watts (W) | 1 x 60 | 1 x 100 | |
| Voltage (V) | 240 | | |
| Protection Rating (IP) | 54 | | |
| Dimensions (mm) | 180 x 100 | 244 x 125 | |
| Lamp | 1 x E27 CFL/LED | | |
| Class | 1 | | |



ROUND EYELID BULKHEAD

•

•

| Lamp excluded | | | |
|-------------------|---|--|--|
| J0016093 (B49/E) | J0016087 (B51/E) | | |
| Black | | | |
| Outdoor | | | |
| Features/Benefits | | | |
| 1 x 60 | 1 x 100 | | |
| 240 | | | |
| 54 | | | |
| 180 x 100 | 244 x 125 | | |
| 1 x E27 CFL/LED | | | |
| 1 | | | |
| | Black Outdoor Features/Benefits 1 x 60 240 54 180 x 100 | | |



216


ROUND EYELID BULKHEAD

| Lamp excluded | | | |
|------------------------|------------------|------------------|--|
| Product Code | J0016057 (B49/E) | J0016051 (B51/E) | |
| Colour | White | | |
| Application/Ideal Use | Outdoor | | |
| Features/Benefits | | | |
| Watts (W) | 1 x 60 | 1 x 100 | |
| Voltage (V) | 240 | | |
| Protection Rating (IP) | 54 | | |
| Dimensions (mm) | 180 x 100 | 244 x 125 | |
| Lamp | 1 x E27 CFL/LED | | |
| Class | I | | |



DIE-CAST ALUMINIUM BULKHEADS





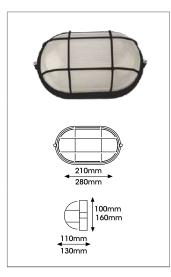


OVAL PLAIN BULKHEAD

| Lamp excluded | | | |
|------------------------|-------------------|----------------|--|
| Product Code | J0016095 (B48) | J0016052 (B50) | |
| Colour | Black | | |
| Application/Ideal Use | Outdoor | | |
| | Features/Benefits | | |
| Watts (W) | 1 x 60 | 1 x 100 | |
| Voltage (V) | 240 | | |
| Protection Rating (IP) | 54 | | |
| Dimensions (mm) | 210 x 100 | 280 x 160 | |
| Height (mm) | 110 | 130 | |
| Lamp | 1 x E27 CFL/LED | | |
| Class | 1 | | |

OVAL PLAIN BULKHEAD

| Lamp excluded | | | |
|------------------------|-----------------|-----------------|--|
| Product Code | J0016059 (B48) | J0016053 (B50) | |
| Colour | White | | |
| Application/Ideal Use | Outdoor | Outdoor | |
| Features/Benefits | | | |
| Watts (W) | 1 x 60 | 1 x 100 | |
| Voltage (V) | 240 | 240 | |
| Protection Rating (IP) | 54 | 54 | |
| Dimensions (mm) | 210 x 100 | 280 x 160 | |
| Height (mm) | 110 | 130 | |
| Lamp | 1 x E27 CFL/LED | 1 x E27 CFL/LED | |
| Class | 1 | 1 | |



OVAL GRID BULKHEAD

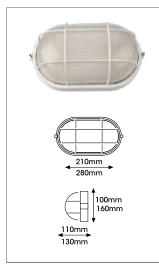
| lamp | excluded |
|------|----------|
| Lamp | excloued |

| Product Code | J0016094 (B48/G) | J0016088 (B50/G) |
|------------------------|------------------|------------------|
| Colour | Black | |
| Application/Ideal Use | Outdoor | |
| Features/Benefits | | |
| Watts (W) | 1 x 60 | 1 x 100 |
| Voltage (V) | 240 | |
| Protection Rating (IP) | 54 | |
| Dimensions (mm) | 210 x 100 | 280 x 160 |
| Height (mm) | 110 | 130 |
| Lamp | 1 x E27 CFL/LED | |
| Class | 1 | |



DIE-CAST ALUMINIUM BULKHEADS





OVAL GRID BULKHEAD

| Lamp excluded | | |
|------------------------|------------------|------------------|
| Product Code | J0016058 (B48/G) | J0016089 (B50/G) |
| Colour | White | |
| Application/Ideal Use | Outdoor | |
| Features/Benefits | | |
| Watts (W) | 1 x 60 | 1 × 100 |
| Voltage (V) | 240 | |
| Protection Rating (IP) | 54 | |
| Dimensions (mm) | 210 x 100 | 280 x 160 |
| Height (mm) | 110 | 130 |
| Lamp | 1 x E27 CFL/LED | |
| Class | 1 | |



OVAL EYELID BULKHEAD

| Lamp excluded | | |
|------------------------|------------------|------------------|
| Product Code | J0016096 (B48/E) | J0016090 (B50/E) |
| Colour | Black | |
| Application/Ideal Use | Outdoor | |
| Features/Benefits | | |
| Watts (W) | 1 x 60 | 1 x 100 |
| Voltage (V) | 240 | |
| Protection Rating (IP) | 54 | |
| Dimensions (mm) | 210 x 100 | 280 x 160 |
| Height (mm) | 110 | 130 |
| Lamp | 1 x E27 CFL/LED | |
| Class | 1 | |



218

OVAL EYELID BULKHEAD


| Lamp excluded |
|---------------|
|---------------|

| Product Code | J0016060 (B48/E) | J0016054 (B50/E) |
|------------------------|------------------|------------------|
| Colour | White | |
| Application/Ideal Use | Outdoor | |
| Features/Benefits | | |
| Watts (W) | 1 x 60 | 1 x 100 |
| Voltage (V) | 240 | |
| Protection Rating (IP) | 54 | |
| Dimensions (mm) | 210 × 100 | 280 x 160 |
| Height (mm) | 110 | 130 |
| Lamp | 1 x E27 CFL/LED | |
| Class | 1 | |



DIE-CAST ALUMINIUM BULKHEADS



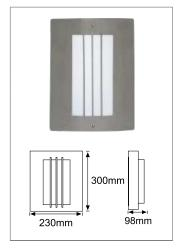


WEDGE BULKHEAD B59

•

| Lamp excluded | | |
|------------------------|-----------------|----------|
| Product Code | J0016061 | J0016098 |
| Colour | White | Black |
| Application/Ideal Use | Outdoor | |
| Features/Benefits | | |
| Watts (W) | 1 x 60 | 1 x 60 |
| Voltage (V) | 240 | |
| Protection Rating (IP) | 54 | |
| Dimensions (mm) | 219 x 125 x 154 | |
| Lamp | 1 x E27 CFL/LED | |
| Class | 1 | |

OUTDOOR WALL LIGHTS



STAINLESS STEEL WALL FITTING JL1

| Lamp excluded | | |
|------------------------|-----------------|--|
| Product Code | J0016008 | |
| Colour | Stainless Steel | |
| Application/Ideal Use | Outdoor | |
| Features/Benefits | | |
| Watts (W) | 1 x 60 | |
| Voltage (V) | 240 | |
| Protection Rating (IP) | 44 | |
| Dimensions (mm) | 300 x 230 x 98 | |
| Lamp | 1 x E27 CFL/LED | |
| Class | II | |




STAINLESS STEEL WALL FITTING JL2

| Lamp excluded | | |
|------------------------|-----------------|--|
| Product Code | 90016009 | |
| Colour | Stainless Steel | |
| Application/Ideal Use | Outdoor | |
| Features/Benefits | | |
| Watts (W) | 1 x 60 | |
| Voltage (V) | 240 | |
| Protection Rating (IP) | 44 | |
| Dimensions (mm) | 300 x 230 x 98 | |
| Lamp | 1 x E27 CFL/LED | |
| Class | 11 | |



OUTDOOR WALL LIGHTS





STAINLESS STEEL WALL FITTING JL3

| Lamp excluded | | |
|------------------------|-----------------|--|
| Product Code | J0016010 | |
| Colour | Stainless Steel | |
| Application/Ideal Use | Outdoor | |
| Features/Benefits | | |
| Watts (W) | 1 x 60 | |
| Voltage (V) | 240 | |
| Protection Rating (IP) | 44 | |
| Dimensions (mm) | 300 x 230 x 98 | |
| Lamp | 1 x E27 CFL/LED | |
| Class | Ш | |

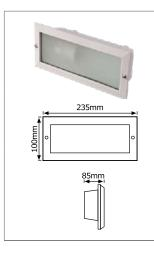


STAINLESS STEEL WALL FITTING JL4

| Lamp excluded | | |
|------------------------|-----------------|--|
| Product Code | 10016011 | |
| Colour | Stainless Steel | |
| Application/Ideal Use | Outdoor | |
| Features/Benefits | | |
| Watts (W) | 1 x 60 | |
| Voltage (V) | 240 | |
| Protection Rating (IP) | 44 | |
| Dimensions (mm) | 300 x 230 x 98 | |
| Lamp | 1 x E27 CFL/LED | |
| Class | II | |

DIE-CAST ALUMINIUM BRICK LIGHTS

•



BRICK LIGHT PLAIN B4

| Product Code | J0015986 | J0015976 |
|------------------------|-----------------|----------|
| Colour | White | Black |
| Application/Ideal Use | Outdoor | |
| Features/Benefits | | |
| Watts (W) | 1 x 60 | |
| Voltage (V) | 240 | |
| Protection Rating (IP) | 44 | |
| Dimensions (mm) | 235 x 100 x 85 | |
| Lamp | 1 x E27 CFL/LED | |
| Class | 1 | |

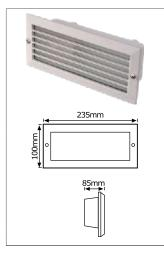
220

Please note: Subject to any applicable laws from time to time: (1) All the product images shown in this catalogue are for marketing purposes and may differ from the actual product. (2) All factual information in this catalogue was correct at the time of going to print and is subject to change without prior notice. Errors and Omissions Excepted. Voltex (Pty) Ltd and its Marketing Agency do not accept responsibility or liability for any incorrect listing of any merchandise or information. Voltex Terms & Conditions of Sale which can be found at www.voltex.co.za and the Disclaimer which is set out at the end of this catalogue apply



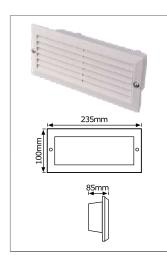
DIE-CAST ALUMINIUM BRICK LIGHTS





BRICK LIGHT GRID STRAIGHT LOUVRE B4G

| Lamp excluded | | |
|------------------------|-----------------|----------|
| Product Code | J0017058 | J0015977 |
| Colour | White | Black |
| Application/Ideal Use | Outdoor | |
| Features/Benefits | | |
| Watts (W) | 1 x 60 | |
| Voltage (V) | 240 | |
| Protection Rating (IP) | 44 | |
| Dimensions (mm) | 235 x 100 x 85 | |
| Lamp | 1 x E27 CFL/LED | |
| Class | 1 | |



BRICK LIGHT GRID LOW LOUVRE B4L

.

| Lamp excluded | | |
|------------------------|-----------------|----------|
| Product Code | J0015987 | J0015978 |
| Colour | White | Black |
| Application/Ideal Use | Outdoor | |
| Features/Benefits | | |
| Watts (W) | 1 x 60 | |
| Voltage (V) | 240 | |
| Protection Rating (IP) | 44 | |
| Dimensions (mm) | 235 x 100 x 85 | |
| Lamp | 1 x E27 CFL/LED | |
| Class | | |

DIE-CAST ALUMINIUM OUTDOOR LANTERNS



4 PANEL UP-FACING LANTERN OL/4/U

| Lamp excluded | | |
|------------------------|-----------------|----------|
| Product Code | J0016021 | J0016015 |
| Colour | White | Black |
| Application/Ideal Use | Outdoor | |
| Features/Benefits | | |
| Watts (W) | 1 x 60 | |
| Voltage (V) | 240 | |
| Protection Rating (IP) | 44 | |
| Dimensions (mm) | 200 x 330 | |
| Lamp | 1 x E27 CFL/LED | |
| Class | | |



Please note: Subject to any applicable laws from time to time: (1) All the product images shown in this catalogue are for marketing purposes and may differ from the actual product. (2) All factual information in this catalogue was correct at the time of going to print and is subject to change without prior notice. Errors and Omissions Excepted. Voltex (Pty) Ltd and its Marketing Agency do not accept responsibility or liability for any incorrect listing of any merchandise or information. Voltex Terms & Conditions of Sale which can be found at www.voltex.co.za and the Disclaimer which is set out at the end of this catalogue apply

DIE-CAST ALUMINIUM OUTDOOR LANTERNS





4 PANEL DOWN-FACING LANTERN OL/4/D

| • Lamp excluded | |
|-----------------|--|
|-----------------|--|

| Product Code | J0016028 | J0016022 |
|------------------------|-------------------|----------|
| Colour | White | Black |
| Application/Ideal Use | Outdoor | |
| | Features/Benefits | |
| Watts (W) | 1 x 60 | |
| Voltage (V) | 240 | |
| Protection Rating (IP) | 44 | |
| Dimensions (mm) | 160 x 330 | |
| Lamp | 1 x E27 CFL/LED | |
| Class | 1 | |



4 PANEL PEDESTAL OL/4/P

| Lamp excluded | | |
|------------------------|-----------------|----------|
| Product Code | J0016032 | J0016023 |
| Colour | White | Black |
| Application/Ideal Use | Outdoor | |
| Features/Benefits | | |
| Watts (W) | 1 x 60 | |
| Voltage (V) | 240 | |
| Protection Rating (IP) | 44 | |
| Dimensions (mm) | 155 x 350 | |
| Lamp | 1 x E27 CFL/LED | |
| Class | 1 | |



222

6 PANEL UP-FACING LANTERN OL/6/U

| Lamp excluded | | |
|------------------------|-----------------|----------|
| Product Code | J0016020 | J0016012 |
| Colour | White | Black |
| Application/Ideal Use | Outdoor | |
| Features/Benefits | | |
| Watts (W) | 1 x 60 | |
| Voltage (V) | 240 | |
| Protection Rating (IP) | 44 | |
| Dimensions (mm) | 240 x 360 | |
| Lamp | 1 x E27 CFL/LED | |
| Class | I | |



DIE-CAST ALUMINIUM OUTDOOR LANTERNS







6 PANEL DOWN-FACING LANTERN OL/6/D

| Lamp excluded | | | |
|------------------------|-----------------|-----------------|--|
| Product Code | J0016013 | J0003182 | |
| Colour | White | Black | |
| Application/Ideal Use | Outdoor | Outdoor | |
| Features/Benefits | | | |
| Watts (W) | 1 x 60 | | |
| Voltage (V) | 240 | | |
| Protection Rating (IP) | 44 | | |
| Dimensions (mm) | 240 x 360 | 240 x 360 | |
| Lamp | 1 x E27 CFL/LED | 1 x E27 CFL/LED | |
| Class | 1 | 1 | |

6 PANEL PEDESTAL OL/6/P

| Lamp excluded | | |
|------------------------|-----------------|----------|
| Product Code | J0015940 | J0016014 |
| Colour | White | Black |
| Application/Ideal Use | Outdoor | |
| Features/Benefits | | |
| Watts (W) | 1 x 60 | |
| Voltage (V) | 240 | |
| Protection Rating (IP) | 44 | |
| Dimensions (mm) | 360 x 240 | |
| Lamp | 1 x E27 CFL/LED | |
| Class | 1 | |



5 PANEL HALF LANTERN OL2

| Lamp excluded | | |
|------------------------|-------------------|----------|
| Product Code | J0003353 | J0016018 |
| Colour | White | Black |
| Application/Ideal Use | Outdoor | |
| | Features/Benefits | |
| Watts (W) | 2 x 60 | |
| Voltage (V) | 240 | |
| Protection Rating (IP) | 44 | |
| Dimensions (mm) | 222 x 380 | |
| Lamp | 2 x E27 CFL/LED | |
| Class | 1 | |



DIE-CAST ALUMINIUM OUTDOOR LANTERNS





3 PANEL HALF LANTERN NARROW OL/3/N

| Lamp excluded | | |
|------------------------|-------------------|----------|
| Product Code | J0016026 | J0016017 |
| Colour | White | Black |
| Application/Ideal Use | Outdoor | |
| | Features/Benefits | |
| Watts (W) | 1 x 60 | |
| Voltage (V) | 240 | |
| Protection Rating (IP) | 44 | |
| Dimensions (mm) | 160 x 360 | |
| Lamp | 1 x E27 CFL/LED | |
| Class | I | |



3 PANEL HALF LANTERN OL3W

| Lamp excluded | | | |
|------------------------|-------------------|-------|--|
| Product Code | J0016025 J0016024 | | |
| Colour | White | Black | |
| Application/Ideal Use | Outdoor | | |
| Features/Benefits | | | |
| Watts (W) | 1 x 60 | | |
| Voltage (V) | 240 | | |
| Protection Rating (IP) | 44 | | |
| Dimensions (mm) | 445 x 255 | | |
| Lamp | 1 x E27 CFL/LED | | |
| Class | 1 | | |



224

3 PANEL HALF LANTERN OL4

| Lamp excluded | | | |
|------------------------|-----------------|--|--|
| Product Code | J0016005 | | |
| Colour | White Black | | |
| Application/Ideal Use | Outdoor | | |
| Features/Benefits | | | |
| Watts (W) | 1 x 60 | | |
| Voltage (V) | 240 | | |
| Protection Rating (IP) | 44 | | |
| Dimensions (mm) | 350 x 210 | | |
| Lamp | 1 x E27 CFL/LED | | |
| Class | 1 | | |



PLASTIC GARDEN SPIKES

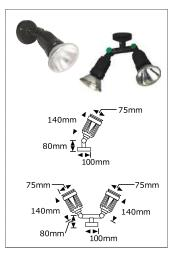




GARDEN SPIKES

| Lamp excluded | | | | |
|------------------------|-------------------------------|-------------------|--|--|
| Product Code | J0000114 (GS1) J0000115 (GS2) | | | |
| Colour | Black | | | |
| Application/Ideal Use | Outdoor | | | |
| Features/Benefits | | | | |
| Watts (W) | 1 × 150 | 2 × 150 | | |
| Voltage (V) | 240 | | | |
| Protection Rating (IP) | 44 | | | |
| Dimensions (mm) | 140 x 75 | | | |
| Lamp | 1 x E27 PAR38 CFL | 2 x E27 PAR38 CFL | | |
| Class | | | | |

PLASTIC OUTDOOR WALL LIGHTS



PLASTIC GARDEN WALL LIGHTS

| Lamp excluded | | | | |
|------------------------|-------------------------------|-------------------|--|--|
| Product Code | J0003358 (SW1) J0003359 (TW2) | | | |
| Colour | Black | | | |
| Application/Ideal Use | Outdoor | | | |
| | Features/Benefits | | | |
| Watts (W) | 1 × 150 | 2 × 150 | | |
| Voltage (V) | 240 | | | |
| Protection Rating (IP) | 44 | | | |
| Dimensions (mm) | 140 x 75 | | | |
| Lamp | 1 x E27 PAR38 CFL | 2 x E27 PAR38 CFL | | |
| Class | Ι | | | |



FLOODLIGHTS





PAR38 WITH MOTION SENSOR ST65

| Lamp excluded | | |
|------------------------|---------------|--|
| Product Code | J0008242 | |
| Colour | Black | |
| Application/Ideal Use | Outdoor | |
| Features, | /Benefits | |
| Watts (W) | 2 x 150 | |
| Voltage (V) | 240 | |
| Protection Rating (IP) | 44 | |
| Dimensions (mm) | 110 x 72 | |
| Dimmable | No | |
| Detection (m) | 10 | |
| Sensor Angle | 90° | |
| Lamp | 2 × PAR38 CFL | |
| Class | II | |



FLOODLIGHT

•

| • Lamp excluded | | |
|------------------------|----------------------|--|
| Product Code | J0003140 (FL500) | |
| Colour | Black | |
| Application/Ideal Use | Outdoor | |
| Features, | /Benefits | |
| Watts (W) | 1 x 500 | |
| Voltage (V) | 240 | |
| Protection Rating (IP) | 44 | |
| Dimensions (mm) | 185 x 230 x 145 | |
| Dimmable | No | |
| Lamp | 1 x 118mm Halogen QI | |
| Class | 1 | |



226

MERCURY VAPOUR FLOODLIGHT

| Lamp excluded | | |
|------------------------|-------------------------|--|
| Product Code | J0016309 | |
| Colour | Black | |
| Application/Ideal Use | Outdoor | |
| Features, | /Benefits | |
| Watts (W) | 1 x 400 | |
| Voltage (V) | 240 | |
| Protection Rating (IP) | 54 | |
| Dimensions (mm) | 415 x 500 x 140 | |
| Lamp | 1 x 400W mercury vapour | |
| Class | 1 | |

Please note: Subject to any applicable laws from time to time: (1) All the product images shown in this catalogue are for marketing purposes and may differ from the actual product. (2) All factual information in this catalogue was correct at the time of going to print and is subject to change without prior notice. Errors and Omissions Excepted. Voltex (Pty) Ltd and its Marketing Agency do not accept responsibility or liability for any incorrect listing of any merchandise or information. Voltex Terms & Conditions of Sale which can be found at www.voltex.co.za and the Disclaimer which is set out at the end of this catalogue apply



FLOODLIGHTS






HPS AND MH FLOODLIGHT

| Lamp excluded | | | |
|---------------------------------|---------------------------------|--|--|
| Product Code | J0016325 J0013439 | | |
| Colour | Black | | |
| Application/Ideal Use | Outdoor | | |
| Features/Benefits | | | |
| Watts (W) | 1 x 250 1 x 400 | | |
| Voltage (V) | 240 | | |
| Protection Rating (IP) | 54 | | |
| Dimensions (mm) 415 x 500 x 140 | | | |
| Lamp | 1 x 250W HPS/MH 1 x 400W HPS/MH | | |
| Class | 1 | | |

• Lamp excluded J0014048 **Product Code** Black Colour Application/Ideal Use Outdoor Watts (W) 1 x 1 000 240 Voltage (V) Protection Rating (IP) 54 Dimensions (mm) 430 x 600 x 190 1 x 1000W metal halide Lamp Class T



EMPTY BODY FLOODLIGHT

METAL HALIDE FLOODLIGHT

• Lamp excluded

| • Control gear excluded | | |
|-------------------------|---------------------------|--|
| Product Code | J0017005 | |
| Colour | Black | |
| Application/Ideal Use | Outdoor | |
| Features/Benefits | | |
| Voltage (V) | 240 | |
| Protection Rating (IP) | 54 | |
| Dimensions (mm) | 415 x 500 x 140 | |
| Lamp | 1 x CFL/mercury blend/LED | |
| Class | 1 | |



LED INDOOR





LED STRAIGHT S62

- Lamp excluded
- Lamp holders excluded

| Product Code | J0065136 | J0065137 |
|------------------------|----------|--------------|
| Colour | White | Satin Chrome |
| Protection Rating (IP) | 20 | |
| Cut Out (mm) | 60 | |
| Material | Steel | |
| Lamp | GU10 LED | |
| Lamp Holder | LH1/LH2 | |
| Class | Ш | |



LED TILT STEEL DOWNLIGHTER

- Lamp excluded
- Lamp holders excluded

| Product Code | J0065134 | J0065135 |
|------------------------|----------|--------------|
| Colour | White | Satin Chrome |
| Protection Rating (IP) | 20 | |
| Cut Out (mm) | 85 | |
| Material | Steel | |
| Lamp | GU10 LED | |
| Lamp Holder | LH1/LH2 | |
| Class | | |



228

SLIM LED DOWNLIGHTS

CeilingNon-dimmable

| Product Code | J0000790 | J0000804 | 908000C |
|------------------------|-----------|----------|----------|
| Watts (W) | 6 | 12 | 18 |
| Dimensions (mm) | 120 x 21 | 170 x 21 | 225 x 21 |
| Cut Out (mm) | 110 | 160 | 205 |
| Beam Angle (°) | 120 | | |
| PF | 0.5 | | |
| Lumen (lm) | 390 | 780 | 1170 |
| Body Material | Aluminium | | |
| Colour Temperature (K) | 6500 | 6500 | 6500 |
| Warranty | 1 Year | · | |



LED INDOOR





RETROFIT SURFACE MOUNT CLIP-ON SLIM MINI PANEL

CeilingNon-dimmable

| Product Code | J0066789 | J0066790 | J0066791 | J0066792 |
|------------------------|-----------|----------|----------|----------|
| Watts (W) | 6 | | 12 | |
| Voltage (V) | 200 - 240 | | | |
| Dimensions (mm) | 113 x 14 | | 161 x 14 | |
| PF | >0.5 | | | |
| Lumen (lm) | 470 | 470 | 1060 | 1060 |
| Colour Temperature (K) | 2700 | 6500 | 2700 | 6500 |
| Warranty | 1 Year | | ~ | |



BUILT-IN SPOTLIGHT ON PLATE

| Product Code | J0065735 | J0065734 |
|------------------------|--------------|----------|
| Colour | Satin Chrome | |
| Watts (W) | 1 × 4 | |
| Voltage (V) | 180 - 265 | |
| Dimensions (mm) | 100 x 90 | |
| Lumen (lm) | 420 | 380 |
| Colour Temperature (K) | 6500 | 3000 |



2 BUILT-IN SPOTLIGHTS ON PLATE

| Product Code | J0065739 | J0065738 |
|------------------------|--------------|----------|
| Colour | Satin Chrome | |
| Watts (W) | 2 × 4 | |
| Voltage (V) | 180 - 265 | |
| Dimensions (mm) | 195 x 90 | |
| Lumen (lm) | 840 | 760 |
| Colour Temperature (K) | 6500 | 3000 |



3 BUILT-IN SPOTLIGHTS ON PLATE

| Product Code | J0065743 | J0065742 |
|------------------------|--------------|----------|
| Colour | Satin Chrome | |
| Watts (W) | 3 × 4 | |
| Voltage (V) | 180 - 265 | |
| Dimensions (mm) | 235 x 90 | |
| Lumen (lm) | 1260 | 1140 |
| Colour Temperature (K) | 6500 | 3000 |



LED INDOOR





2 BUILT-IN SPOTLIGHTS ON CURVED BAR

| Product Code | J0065745 | J0065744 |
|------------------------|--------------|----------|
| Colour | Satin Chrome | |
| Watts (W) | 2 x 4 | 2 × 4 |
| Voltage (V) | 180 - 265 | |
| Dimensions (mm) | 390 x 100 | |
| Lumen (Im) | 840 | 760 |
| Colour Temperature (K) | 6500 | 3000 |





| Product Code | J0065747 | J0065746 |
|------------------------|--------------|----------|
| Colour | Satin Chrome | |
| Watts (W) | 3 x 4 | 3 x 4 |
| Voltage (V) | 180 - 265 | |
| Dimensions (mm) | 690 x 100 | |
| Lumen (Im) | 1260 | 1140 |
| Colour Temperature (K) | 6500 | 3000 |



4 BUILT-IN SPOTLIGHTS ON CURVED BAR

| Product Code | J0065749 | J0065748 |
|------------------------|--------------|----------|
| Colour | Satin Chrome | |
| Watts (W) | 4 × 4 | 4 × 4 |
| Voltage (V) | 180 - 265 | |
| Dimensions (mm) | 830 × 100 | |
| Lumen (Im) | 1680 | 1520 |
| Colour Temperature (K) | 6500 | 3000 |



230

2 BUILT-IN SPOTLIGHTS ON STRAIGHT BAR

| Product Code | J0065737 | J0065736 |
|------------------------|--------------|----------|
| Colour | Satin Chrome | |
| Watts (W) | 2 × 4 | 2 × 4 |
| Voltage (V) | 180 - 265 | |
| Dimensions (mm) | 360 x 90 | |
| Lumen (lm) | 840 | 760 |
| Colour Temperature (K) | 6500 | 3000 |



LED INDOOR





3 BUILT-IN SPOTLIGHTS ON STRAIGHT BAR

| Product Code | J0065741 | J0065740 |
|------------------------|--------------|----------|
| Colour | Satin Chrome | |
| Watts (W) | 3 × 4 | 3 × 4 |
| Voltage (V) | 180 - 265 | |
| Dimensions (mm) | 560 x 90 | |
| Lumen (lm) | 1260 | 1140 |
| Colour Temperature (K) | 6500 | 3000 |





1 LIGHT PENDANT LIGHT

| Lamp excluded | | |
|-----------------|------------------|--|
| Product Code | J0065762 | |
| Colour | Chrome | |
| Lamp | 1 x Filament LED | |
| Voltage (V) | 240 | |
| Dimensions (mm) | 120 x 1200 | |
| Lampholder | E27 | |

2 LIGHT PENDANT LIGHT

| Lamps excluded | | |
|-----------------|------------------|--|
| Product Code | J0065763 | |
| Colour | Chrome | |
| Lamp | 2 x Filament LED | |
| Voltage (V) | 240 | |
| Dimensions (mm) | 120 x 1200 | |
| Lampholder | E27 | |



3 LIGHT PENDANT LIGHT

| Lamps excluded | | |
|-----------------|------------------|--|
| Product Code | J0065764 | |
| Colour | Chrome | |
| Lamp | 3 x Filament LED | |
| Voltage (V) | 240 | |
| Dimensions (mm) | 120 x 1200 | |
| Lampholder | E27 | |



LED INDOOR





2 SPOTLIGHTS ON STRAIGHT BAR

٠ Lamp excluded

| Product Code | J0065757 | J0065756 |
|-----------------|-----------|----------|
| Colour | Black | White |
| Watts (W) | 2 x 50 | |
| Voltage (V) | 240 | |
| Dimensions (mm) | 150 x 330 | |
| Lampholder | 2 x GU10 | |



3 SPOTLIGHTS ON STRAIGHT BAR

| Lamp excluded | | |
|-----------------|-----------|----------|
| Product Code | J0065759 | J0065758 |
| Colour | Black | White |
| Watts (W) | 3 x 50 | |
| Voltage (V) | 240 | |
| Dimensions (mm) | 150 x 600 | |
| Lampholder | 3 x GU10 | |



4 SPOTLIGHTS ON STRAIGHT BAR

• Lamp excluded

| Product Code | J0065761 | J0065760 |
|-----------------|-----------|----------|
| Colour | Black | White |
| Watts (W) | 4 x 50 | |
| Voltage (V) | 240 | |
| Dimensions (mm) | 150 x 700 | |
| Lampholder | 4 x GU10 | |



1 SPOTLIGHT ON PLATE

| Lamp excluded | | |
|------------------------|----------|----------|
| Product Code | J0065751 | J0065750 |
| Colour | Black | White |
| Watts (W) | 1 x 50 | |
| Voltage (V) | 240 | |
| Protection Rating (IP) | 20 | |
| Dimensions (mm) | 80 x 120 | |
| Lampholder | 1 x GU10 | |



LED INDOOR





2 SPOTLIGHTS ON PLATE

| Lamp excluded | | |
|------------------------|-----------|----------|
| Product Code | J0065753 | J0065752 |
| Colour | Black | White |
| Watts (W) | 2 x 50 | |
| Voltage (V) | 240 | |
| Protection Rating (IP) | 20 | |
| Dimensions (mm) | 190 x 120 | |
| Lampholder | 2 x GU10 | |



3 SPOTLIGHTS ON PLATE

• Lamp excluded

| Product Code | J0065755 | J0065754 |
|------------------------|-----------|----------|
| Colour | Black | White |
| Watts (W) | 3 x 50 | |
| Voltage (V) | 240 | |
| Protection Rating (IP) | 20 | |
| Dimensions (mm) | 235 x 120 | |
| Lampholder | 3 x GU10 | |



LED SPOTLIGHT

| J0070947 |
|-----------------|
| Satin Chrome |
| 2 x 5 |
| 240 |
| 310 x 100 x 230 |
| 2 x 350 |
| 4000 |
| 1 Year |
| |



6W AND 12W ROUND LED BULKHEADS

| Product Code | J0065265 | J0065267 | J0065281 | J0065283 |
|------------------------|-----------------|----------|----------|----------|
| Colour | White | | Black | |
| Material | Polycarbonate | | | |
| Watts (W) | 6 12 6 12 | | 12 | |
| Voltage (V) | 220 - 240 | | | |
| Protection Rating (IP) | 54 | | | |
| PF Rating | 0.5 | | | |
| Lumen (lm) | 420 840 420 840 | | 840 | |
| Colour Temperature (K) | 6500 | · | · | |



Please note: Subject to any applicable laws from time to time: (1) All the product images shown in this catalogue are for marketing purposes and may differ from the actual product. (2) All factual information in this catalogue was correct at the time of going to print and is subject to change without prior notice. Errors and Omissions Excepted. Voltex (Pty) Ltd and its Marketing Agency do not accept responsibility or liability for any incorrect listing of any merchandise or information. Voltex Terms & Conditions of Sale which can be found at www.voltex.co.za and the Disclaimer which is set out at the end of this catalogue apply

LED INDOOR





6W AND 12W OVAL LED BULKHEADS

| Product Code | J0065266 | J0065268 | J0065282 | J0065284 |
|------------------------|---------------|----------|----------|----------|
| Colour | White | | Black | |
| Material | Polycarbonate | | | |
| Watts (W) | 6 12 | | 6 | 12 |
| Voltage (V) | 220 - 240 | | | |
| Protection Rating (IP) | 54 | | | |
| PF Rating | 0.5 | | | |
| Lumen (lm) | 420 840 420 | | 420 | 840 |
| Colour Temperature (K) | 6500 | | | |



WALL LAMP

| Product Code | J0070948 |
|------------------------|---------------|
| Colour | Black |
| Watts (W) | 9 |
| Voltage (V) | 100 - 265 |
| Protection Rating (IP) | 20 |
| PF Rating | >0.9 |
| Lumen (lm) | 585 |
| Dimensions (mm) | 460 x 45 x 70 |
| Beam Angle (°) | 120 |
| Colour Temperature (K) | 4000 |



WALL LAMP

| Product Code | J0070949 |
|------------------------|---------------|
| Colour | White |
| Watts (W) | 9 |
| Voltage (V) | 100 - 265 |
| Protection Rating (IP) | 20 |
| PF Rating | >0.9 |
| Lumen (lm) | 585 |
| Dimensions (mm) | 460 x 45 x 70 |
| Beam Angle (°) | 120 |
| Colour Temperature (K) | 4000 |



LED OUTDOOR





SLIMLINE LED FLOODLIGHT

| Product Code | J0064681 |
|------------------------|----------|
| Watts (W) | 10 |
| Protection Rating (IP) | 65 |
| Lumen (lm) | 680 |
| Warranty | 1 Year |



SLIMLINE LED FLOODLIGHT

| Product Code | J0064684 |
|------------------------|----------|
| Watts (W) | 20 |
| Protection Rating (IP) | 65 |
| Lumen (lm) | 1200 |
| Warranty | 1 Year |



SLIMLINE LED FLOODLIGHT

| Product Code | J0064691 |
|------------------------|----------|
| Watts (W) | 30 |
| Protection Rating (IP) | 65 |
| Lumen (lm) | 2100 |
| Warranty | 1 Year |



SLIMLINE LED FLOODLIGHT

| Product Code | J0064768 |
|------------------------|----------|
| Watts (W) | 50 |
| Protection Rating (IP) | 65 |
| Lumen (lm) | 3000 |
| Warranty | 1 Year |



SLIMLINE LED FLOODLIGHT

| Product Code | J0064769 |
|------------------------|-----------|
| Watts (W) | 70 |
| Voltage (V) | 220 - 240 |
| Protection Rating (IP) | 65 |
| Lumen (lm) | 4600 |
| Colour Temperature (K) | 6500 |
| Warranty | 1 Year |



LED OUTDOOR





SLIMLINE LED FLOODLIGHT

| Product Code | J0064770 |
|------------------------|-----------|
| Watts (W) | 100 |
| Voltage (V) | 220 - 240 |
| Protection Rating (IP) | 65 |
| Lumen (lm) | 6800 |
| Colour Temperature (K) | 6500 |
| Warranty | 1 Year |



SLIMLINE LED FLOODLIGHT

| Product Code | J0064771 |
|------------------------|-----------|
| Watts (W) | 150 |
| Voltage (V) | 220 - 240 |
| Protection Rating (IP) | 65 |
| Lumen (lm) | 9000 |
| Colour Temperature (K) | 6500 |
| Warranty | 1 Year |



SLIMLINE LED FLOODLIGHT

| Product Code | J0064772 |
|------------------------|-----------|
| Watts (W) | 200 |
| Voltage (V) | 220 - 240 |
| Protection Rating (IP) | 65 |
| Lumen (lm) | 12 000 |
| Colour Temperature (K) | 6500 |
| Warranty | 1 Year |



10W LED FLOODLIGHT WITH SENSOR

| Product Code | J0065899 |
|------------------------|----------------|
| Watts (W) | 10 |
| Voltage (V) | 100 - 265 |
| Protection Rating (IP) | 44 |
| Dimensions (mm) | 190 x 130 x 55 |
| Sensing Distance (m) | 5 - 8 |
| PF Rating | >0.5 |
| Lumen (lm) | 680 |
| Colour Temperature (K) | 6500 |
| Warranty | 1 Year |



LED OUTDOOR





20W LED FLOODLIGHT WITH SENSOR

| Product Code | J0065900 |
|------------------------|----------------|
| Watts (W) | 20 |
| Voltage (V) | 100 - 265 |
| Dimensions (mm) | 190 x 130 x 55 |
| PF Rating | >0.5 |
| Lumen (lm) | 1200 |
| Colour Temperature (K) | 6500 |
| Warranty | 1 Year |



30W LED FLOODLIGHT WITH SENSOR

| Product Code | J0065901 |
|------------------------|----------------|
| Watts (W) | 30 |
| Voltage (V) | 100 - 265 |
| Protection Rating (IP) | 44 |
| Dimensions (mm) | 230 x 185 x 55 |
| Beam Angle (°) | 120 |
| PF Rating | >0.9 |
| Lumen (lm) | 2100 |
| Colour Temperature (K) | 6500 |
| Warranty | 1 Year |



50W LED FLOODLIGHT WITH SENSOR

| Product Code | J0065902 |
|------------------------|----------------|
| Watts (W) | 50 |
| Voltage (V) | 100 - 265 |
| Protection Rating (IP) | 44 |
| Dimensions (mm) | 260 x 215 x 55 |
| Beam Angle (°) | 120 |
| PF Rating | >0.9 |
| Lumen (lm) | 3000 |
| Colour Temperature (K) | 6500 |
| Warranty | 1 Year |



LED OUTDOOR





2 x 10W LED SENSOR SPOTLIGHT

| Product Code | J0070946 |
|------------------------|-----------------|
| Watts (W) | 2 x 10 |
| Voltage (V) | 220 - 240 |
| Protection Rating (IP) | 54 |
| Dimensions (mm) | 200 x 120 x 175 |
| Beam Angle (°) | 120 |
| Sensing Distance (m) | 12 |
| Sensing Angle | 110° |
| Time Adjustment | 5secs - 12mins |
| Lumen (lm) | 1800 |
| Colour Temperature (K) | 6500 |



TRIPOD WITH TWO FLOODLIGHTS

| • | 3m cable and plug | |
|---|-------------------|--|
|---|-------------------|--|

| Product Code | J0028444 |
|------------------------|-----------|
| Watts (W) | 2 × 20 |
| Voltage (V) | 220 - 240 |
| Protection Rating (IP) | 65 |
| Beam Angle (°) | 120 |
| Lifespan | 30 000hrs |
| Lumen (lm) | 3200 |
| Colour Temperature (K) | 6500 |
| Warranty | 1 Year |

LED FLOODLIGHTS



238

LED FLOODLIGHT

| Product Code | J0073809 |
|------------------------|-----------|
| Watts (W) | 300 |
| Voltage (V) | 100 - 277 |
| Protection Rating (IP) | 65 |
| PF Rating | >0.9 |
| CRI (RA) | >70 |
| Lumen (lm) | 27 000 |
| Colour Temperature (K) | 6500 |
| Warranty | 2 Years |



LED FLOODLIGHTS





LED FLOODLIGHT

| Product Code | J0073810 |
|------------------------|-----------|
| Watts (W) | 500 |
| Voltage (V) | 100 - 277 |
| Protection Rating (IP) | 65 |
| PF Rating | >0.9 |
| CRI (RA) | >70 |
| Lumen (lm) | 45 000 |
| Colour Temperature (K) | 6500 |
| Surge Protection (V) | 4000 |
| Warranty | 2 Years |

INDUSTRIAL LIGHTING



100W LED HIGHBAY FITTING

| Product Code | J0001499 |
|------------------------|----------|
| Watts (W) | 100 |
| Voltage (V) | 220 |
| Beam Angle (°) | 120 |
| Lumen (lm) | 7000 |
| Colour Temperature (K) | 6500 |
| Warranty | 1 Year |



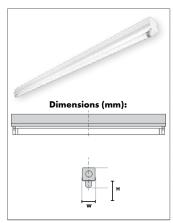
UFO LED HIGHBAY FITTING

| Product Code | J0072992 |
|------------------------|-----------|
| Watts (W) | 150 |
| Voltage (V) | 220 - 277 |
| Protection Rating (IP) | 65 |
| Dimensions (mm) | 340 x 50 |
| Beam Angle (°) | 120 |
| PF | ≥0.9 |
| Lumen (lm) | 15 000 |
| Colour Temperature (K) | 6500 |
| Warranty | 1 Year |



INDUSTRIAL LIGHTING





Dimensions (mm):

VNC-T5

- ٠ Cold rolled mild steel with a white epoxy powder coated finish
- Electronic control gear and T5 lamp holders •

Tube excluded

| | Model | Wette | Dimensions | \ A Z= \$==[-1 | | |
|--------------|-------------|--------|------------|-----------------------|-------|--------|
| Product Code | | Model | Watts | Length | Width | Height |
| | | (W) | (mm) | (mm) | (mm) | (kg) |
| J0024155 | VNC-128-ELB | 1 x 28 | 1180 | 44 | 64 | 1.2 |
| J0024157 | VNC-154-ELB | 1 x 54 | 1180 | 44 | 64 | 1.2 |
| J0024156 | VNC-135-ELB | 1 x 35 | 1480 | 44 | 64 | 1.8 |
| J0024158 | VNC-180-ELB | 1 x 80 | 1480 | 44 | 64 | 1.8 |

VEC-LED TUBES

- Cold rolled mild steel with a white epoxy powder coated finish ٠
- Wired for LED tubes

| • | Tu | be | exc | υc | led | |
|---|----|----|-----|----|-----|--|
| | | | | | | |

| | | | Dimensions | \A/=:=b+ | | |
|-----------------|-------------|-------------|------------|----------|--------|--------|
| Product Code | Model | Туре | Length | Width | Height | Weight |
| | | | (mm) | (mm) | (mm) | (kg) |
| J0024174 | VEC-118-LED | 1 x 4ft LED | 1240 | 72 | 85 | 1.0 |
| J0024175 | VEC-218-LED | 2 x 4ft LED | 1240 | 100 | 85 | 1.2 |
| J0024176 | VEC-122-LED | 1 x 5ft LED | 1540 | 72 | 85 | 1.5 |
| J0024177 | VEC-222-LED | 2 x 5ft LED | 1540 | 100 | 85 | 1.7 |

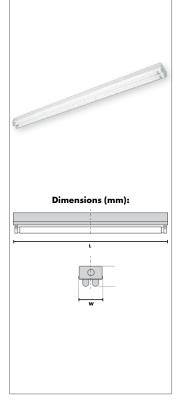
Note No emergency option available for this range.

240



INDUSTRIAL LIGHTING





|--|

- Cold rolled mild steel with a white $\ensuremath{\mathsf{epoxy}}\xspace$ powder coated finish
- Electronic control gear and T5 lamp holders Tube excluded • •

| | Model | | Dimensions | | | |
|--------------|-------------|--------|------------|--------|-------|--------|
| Product Code | | Model | Watts | Length | Width | Height |
| | | (W) | (mm) | (mm) | (mm) | (kg) |
| J0024160 | VEC-228-ELB | 2 x 28 | 1180 | 72 | 70 | 2.0 |
| J0024163 | VEC-254-ELB | 2 x 54 | 1180 | 72 | 70 | 2.0 |
| J0024165 | VEC-235-ELB | 2 x 35 | 1480 | 72 | 70 | 2.4 |
| J0024167 | VEC-280-ELB | 2 x 80 | 1480 | 72 | 70 | 2.4 |

| Product Code | Description | Size | | | | | |
|--------------|-----------------------|------|--|--|--|--|--|
| | Description | (mm) | | | | | |
| J0024299 | White Wing | 1200 | | | | | |
| J0024300 | while wing | 1500 | | | | | |
| J0024301 | Galvanised Wire Guard | 1200 | | | | | |
| J0024302 | Galvanisea Wire Guara | 1500 | | | | | |
| J0024303 | | 1200 | | | | | |
| J0024304 | Bi-Focal Wing | 1500 | | | | | |

No emergency option available for this range. Note



INDUSTRIAL LIGHTING

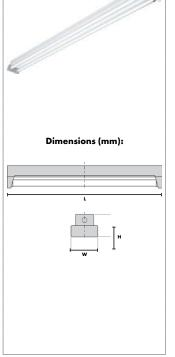


VEC-T8

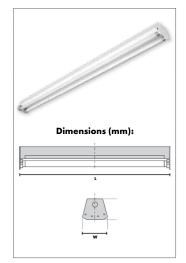
- ٠ Cold rolled mild steel with a white epoxy powder coated finish
- Electronic control gear and T8 lamp holders •

Tube excluded

| | | | Dimensions | | | |
|--------------|-------------|--------|------------|-------|--------|--------|
| Product Code | Model | Watts | Length | Width | Height | Weight |
| | | (W) | (mm) | (mm) | (mm) | (kg) |
| J0024168 | VEC-118-ELB | 1 x 18 | 630 | 72 | 85 | 1.0 |
| J0024169 | VEC-218-ELB | 2 x 18 | 630 | 100 | 85 | 1.2 |
| J0024170 | VEC-136-ELB | 1 x 36 | 1240 | 72 | 85 | 1.8 |
| J0024171 | VEC-236-ELB | 2 x 36 | 1240 | 100 | 85 | 2.0 |
| J0024172 | VEC-158-ELB | 1 x 58 | 1540 | 72 | 85 | 2.2 |
| J0024173 | VEC-258-ELB | 2 x 58 | 1540 | 100 | 85 | 2.4 |



| Product Code | Description | Size |
|--------------|-----------------------|------|
| | Description | (mm) |
| J0023528 | | 1200 |
| J0001682 | White Wing | 1500 |
| J0023531 | Galvanised Wire Guard | 1500 |
| J0023532 | Galvanised Wire Guard | 1200 |
| J0002210 | D: 5 114/ | 1200 |
| J0002209 | Bi-Focal Wing | 1500 |



VLV-T8

- Cold rolled mild steel with a white epoxy powder coated finish ٠
- Electronic control gear and T8 lamp holders • Tube excluded

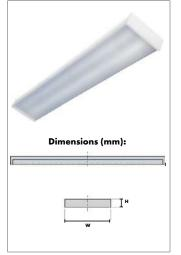
| | Watts Model | Dimensions | | | | |
|--------------|----------------|------------|--------|-------|--------|--------|
| Product Code | | Watts | Length | Width | Height | Weight |
| | | (W) | (mm) | (mm) | (mm) | (kg) |
| J0024178 | VLV-118-ELB | 1 x 18 | 630 | 72 | 85 | 1.0 |
| J0024179 | VLV-218-ELB | 2 x 18 | 630 | 100 | 85 | 1.2 |
| J0024180 | VLV-136-ELB | 1 x 36 | 1240 | 72 | 85 | 1.8 |
| J0024181 | VLV-236-ELB | 2 x 36 | 1240 | 100 | 85 | 2.0 |
| J0024182 | VLV-158-ELB | 1 x 58 | 1540 | 72 | 85 | 2.2 |
| J0024183 | VLV-258-ELB | 2 x 58 | 1540 | 100 | 85 | 2.4 |

Note Emergency option available on request.



INDUSTRIAL LIGHTING





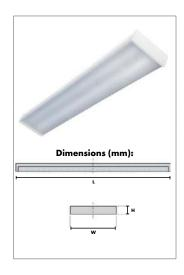
VSD-LED TUBES

• Mild steel with a white epoxy powder coated finish, prismatic diffuser

Wired for LED tubes • •

Tube excluded

| | | | Dimensions | | M/-* | |
|-----------------|-------------|-------------|------------|-------|--------|--------|
| Product Code | Model | Туре | Length | Width | Height | Weight |
| | | | (mm) | (mm) | (mm) | (kg) |
| J0024186 | VSD-218-LED | 2 x 4ft LED | 1285 | 220 | 90 | 2.9 |
| J0024187 | VSD-222-LED | 2 x 5ft LED | 1585 | 220 | 90 | 4.3 |



VSD-T5

- Mild steel with a white epoxy powder coated finish, prismatic diffuser
- Electronic control gear and T5 lamp holders •
 - Tube excluded


| Product Code Model | | Marita | Dimensions | | | |
|--------------------|-------------|--------|------------|--------|--------|-----|
| | Watts | Length | Width | Height | Weight | |
| | (W) | (mm) | (mm) | (mm) | (kg) | |
| J0024305 | VSD-228-ELB | 2 x 28 | 1285 | 220 | 90 | 3.2 |

Emergency option available for this range. Note



INDUSTRIAL LIGHTING





VSD-T8

- Mild steel with a white epoxy powder coated finish, prismatic diffuser
- . Electronic control gear and T8 lamp holders

• Tube excluded

| Product Code Model | | | Dimensions | | | |
|--------------------|-------------|--------|------------|--------|--------|------|
| | Watts | Length | Width | Height | Weight | |
| | | (W) | (mm) | (mm) | (mm) | (kg) |
| J0001804 | VSD-236-ELB | 2 x 36 | 1285 | 220 | 90 | 3.2 |
| J0001805 | VSD-258-ELB | 2 x 58 | 1585 | 220 | 90 | 4.6 |

Note Emergency option available on request.



VLR-LED

- Mild steel with a white epoxy powder coated finish •
 - Wired for LED tubes
- LBR and prismatic diffuser ordered separately
- Supplied with cord set • •
- Tube excluded

| | | | Dimensions | | |
|--------------|----------|-------------|------------|-------|--|
| Product Code | Model | Туре | Length | Width | |
| | | | (mm) | (mm) | |
| J0025550 | Louvre | 3 x 2ft LED | 600 | 600 | |
| J0066137 | Louvre | 3 x 4ft LED | 600 | 1200 | |
| J0066138 | Diffuser | 3 x 4ft LED | 600 | 1200 | |
| J0066139 | Louvre | 4 x 4ft LED | 600 | 1200 | |
| J0066140 | Diffuser | 4 x 4ft LED | 600 | 1200 | |

Note

244

н


No emergency option available for this range. 1200 x 600 version only.



INDUSTRIAL LIGHTING



245



- ٠ Mild steel with a white epoxy powder coated finish
- Electronic control gear and T5 lamp holders Complete with low brightness louvre Supplied with cord set •
- •
- •
- Tube excluded

| Product Code Model | | Watts | Dimensions | | | Weight |
|--------------------|-------------|--------|------------|-------|--------|--------|
| | Model | | Length | Width | Height | weighi |
| | | (W) | (mm) | (mm) | (mm) | (kg) |
| J0024194 | VLR-224-ELB | 2 x 24 | 597 | 597 | 53 | 3.0 |
| J0024193 | VLR-228-ELB | 2 x 28 | 1197 | 597 | 53 | 5.9 |

Note Emergency option available on request.

SURFACE MOUNT DECORATIVES SM30

- Sheet metal white powder coated bevelled edged body with snap on injection moulded end cap •
- The fittings come with electronic ballasts •
- Emergency control gear can be added on request
- ٠ Tube excluded



DLB LOUVRE

| Product Code | Lamps | Dimensions | | | |
|--------------|--------|------------|-------|--------|--|
| | | Length | Width | Height | |
| | (W) | (mm) | (mm) | (mm) | |
| J0000929 | 2 x 36 | 1265 | 330 | 90 | |
| J0000925 | 3 x 36 | 1265 | 445 | 90 | |
| J0000924 | 2 x 58 | 1565 | 330 | 90 | |



LBR LOUVRE

| | | Dimensions | | | |
|------------------|--------|------------|-------|--------|--|
| Product Code (W) | Lamps | Length | Width | Height | |
| | (W) | (mm) | (mm) | (mm) | |
| J0000923 | 2 x 36 | 1265 | 330 | 90 | |
| J0000921 | 3 x 36 | 1265 | 445 | 90 | |
| J0000919 | 2 x 58 | 1565 | 330 | 90 | |



INDUSTRIAL LIGHTING





PRISMATIC DIFFUSER

| Product Code | Lamps | Dimensions | | | |
|--------------|--------|------------|-------|--------|--|
| | | Length | Width | Height | |
| | (W) | (mm) | (mm) | (mm) | |
| J0000948 | 2 x 36 | 1265 | 330 | 90 | |
| J0000945 | 3 x 36 | 1265 | 445 | 90 | |
| J0000930 | 2 x 58 | 1565 | 330 | 90 | |

LAMPS



LED FLAME LAMP

| Product Code | J0068117 |
|------------------------|---------------|
| Watts (W) | 1.5 |
| Voltage (V) | 100 - 240 |
| Dimensions (mm) | 57 x 57 x 140 |
| Beam Angle (°) | 360 |
| PF | 0.5 |
| Lumen (Im) | 50 |
| Colour Temperature (K) | 1800 |



45W ENERGY SAVING

| Product Code | J0014731 | J0013965 |
|------------------------|----------|----------|
| Watts (W) | 45 | |
| Voltage (V) | 240 | |
| Length (mm) | 250 | |
| Dimmable | No | |
| Base | GES | ES |
| Colour Temperature (K) | 4000 | |



LAMPS





65W ENERGY SAVING

| Product Code | J0014761 |
|------------------------|----------|
| Watts (W) | 65 |
| Voltage (V) | 240 |
| Length (mm) | 280 |
| Dimmable | No |
| Base | GES |
| Colour Temperature (K) | 4000 |

J0003686

85 240

335

No

GES

4000





105W ENERGY SAVING

Colour Temperature (K)

85W ENERGY SAVING

Product Code

Watts (W)

Voltage (V)

Length (mm) Dimmable

Base

| Product Code | J0023546 |
|------------------------|----------|
| Watts (W) | 105 |
| Voltage (V) | 240 |
| Length (mm) | 330 |
| Dimmable | No |
| Base | GES |
| Colour Temperature (K) | 4000 |



2D LAMP

| Product Code | J0002898 |
|------------------------|----------|
| Watts (W) | 16 |
| Voltage (V) | 240 |
| Pins | 2 |
| Dimmable | No |
| Base | GR10q |
| Colour Temperature (K) | 4000 |



LAMPS





T4 FLUORESCENT LAMPS

| Product Code | J0014944 |
|------------------------|----------|
| Watts (W) | 10 |
| Voltage (V) | 240 |
| Length (mm) | 370 |
| Dimmable | No |
| Base | G5 |
| Colour Temperature (K) | 4000 |



T5 FLUORESCENT LAMPS

| Product Code | J0003165 | J0003166 | J0003168 | J0015064 | J0003170 | J0002891 |
|---------------------------|------------------|----------|----------|-------------------|----------|------------|
| Watts (W) | 4 | 6 | 8 | 6 | 8 | 8 |
| Voltage (V) | 240 | | | | | |
| Length (mm) | 150 | 226 | 302 | 226 | 302 | 285 |
| Lifespan | | | | | | 8000 |
| Dimmable | No | | | | | |
| Base | G5 | | | | | |
| Colour Temperature (K) | Black light blue | | | Black light white | | Cool white |



T8 FLUORESCENT LAMPS

| Product Code | J0015078 | J0015079 | J0003171 | J0014933 | J0002892 |
|---------------------------|------------------|-------------------|----------|----------|------------|
| Watts (W) | 10 | 10 | 15 | 18 | 10 |
| Voltage (V) | 240 | | | | |
| Length (mm) | 346 | 346 | 450 | 600 | 330 |
| Lifespan | 8000 | | | | |
| Dimmable | No | | | | |
| Base | G13 | | | | |
| Colour Temperature (K) | Black light blue | Black light white | | | Cool white |

LAMPS





| Product Code | J0013587 | J0002850 | J0003538 | J0014722 | J0014131 |
|------------------------|------------|----------|----------|----------|----------|
| Watts (W) | 100 | 150 | 300 | 500 | 1500 |
| Voltage (V) | 240 | | | | |
| Length (mm) | 78 | 118 | 118 | 118 | 256 |
| Dimmable | No | | | | |
| Base | R7S | | | | |
| Colour Temperature (K) | Warm white | | | | |



MERCURY BLEND

QI

| Product Code | J0014990 | J0014986 | J0003291 |
|------------------------|------------|----------|----------|
| Watts (W) | 160 | 160 | 500 |
| Voltage (V) | 240 | | |
| Length (mm) | 168 | 168 | 275 |
| Dimmable | No | | |
| Base | BC | ES | GES |
| Colour Temperature (K) | Warm white | | |



MERCURY VAPOUR

| Product Code | J0014988 | J0013579 | J0008506 |
|------------------------|----------|----------|----------|
| Watts (W) | 125 | 250 | 400 |
| Voltage (V) | 240 | 240 | 240 |
| Length (mm) | 168 | 226 | 285 |
| Dimmable | No | No | No |
| Base | ES | GES | GES |
| Colour Temperature (K) | 4200 | | |



SON-T

| Product Code | J0003628 | J0015008 | J0008177 | |
|------------------------|------------|----------|----------|--|
| Watts (W) | 250 | 400 | 1000 | |
| Voltage (V) | 240 | 240 | | |
| Length (mm) | 257 | 285 | 360 | |
| Dimmable | No | No | | |
| Base | GES | GES | | |
| Colour Temperature (K) | Warm white | | | |



LAMPS





SON-E

| Product Code | J0013578 | J0015004 | |
|------------------------|------------|----------|--|
| Watts (W) | 250 | 400 | |
| Voltage (V) | 240 | | |
| Length (mm) | 226 | 290 | |
| Dimmable | No | | |
| Base | GES | GES | |
| Colour Temperature (K) | Warm white | | |



METAL HALIDE TUBULAR

| Product Code | J0013582 | J0002790 | J0015058 |
|------------------------|------------------|----------|----------|
| Watts (W) | 250 | 400 | 1000 |
| Voltage (V) | 240 | | |
| Length (mm) | 226 | 285 | 245 |
| Dimmable | No | | |
| Base | GES | | |
| Colour Temperature (K) | Natural daylight | | |



250

METAL HALIDE ELLIPTICAL

| Product Code | J0015057 | J0013585 | J0003302 | J0008176 | |
|------------------------|------------------|----------|----------|----------|--|
| Watts (W) | 70 | 100 | 150 | 400 | |
| Voltage (V) | 240 | | | | |
| Length (mm) | 141 | 141 | 141 | 297 | |
| Dimmable | No | | | | |
| Base | ES | ES | ES | GES | |
| Colour Temperature (K) | Natural daylight | | | | |

